
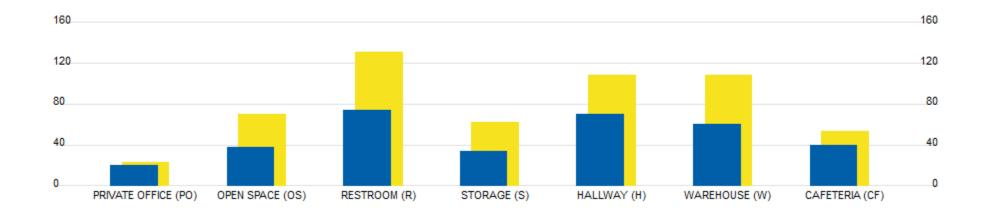
PES Sample Distribution Center Warehouse



LOGGED AREA INFORMATION		TOTAL LOAD LOGGED	AVERAGE WEEKLY LIGHTS ON			AVERAGE WEEKLY OCCUPIED			
AREA TYPE	QTY	WATTS	PEAK	OFF-PK	TOTAL HRS	PEAK	OFF-PK	TOTAL HRS	%SAVINGS
PRIVATE OFFICE (PO)	6	320	23.13	0.00	23.13	20.02	0.00	20.02	13.45%
OPEN SPACE (OS)	10	1216	69.76	0.00	69.76	37.34	0.00	37.34	46.47%
RESTROOM (R)	6	1040	131.15	0.00	131.15	73.81	0.00	73.81	43.72%
STORAGE (S)	3	373	62.33	0.00	62.33	33.37	0.00	33.37	46.46%
HALLWAY (H)	9	1084	107.87	0.00	107.87	70.42	0.00	70.42	34.72%
WAREHOUSE (W)	32	3400	108.03	0.00	108.03	59.70	0.00	59.70	44.74%
CAFETERIA (CF)	7	5371	53.47	0.00	53.47	39.63	0.00	39.63	25.88%
TOTAL	73	177592	93.46	0.00	93.46	54.41	0.00	54.41	41.78%





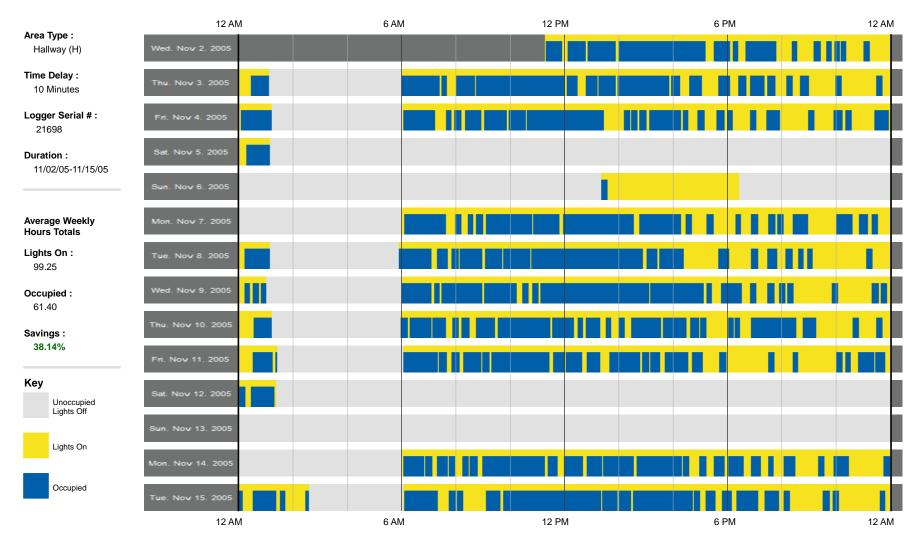


PREPARED BY PRACTICAL ENERGY SOLUTIONS

1.877.276.1312 • PEScontrols.com (c)2012 Practical Energy Solutions, LLC

Admin Hallway 3







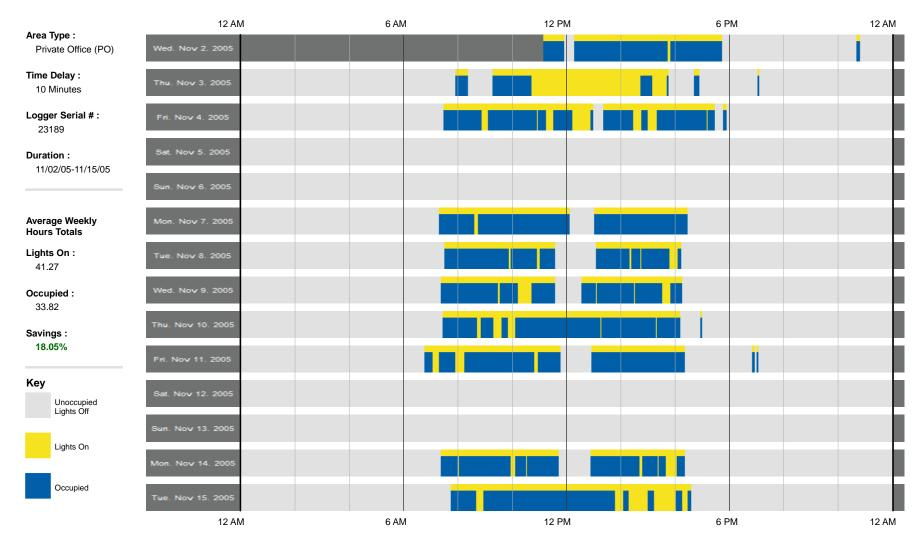
PREPARED BY PRACTICAL ENERGY SOLUTIONS

1.877.276.1312 • PEScontrols.com (c)2012 Practical Energy Solutions, LLC

Page 2 of 8

Admin Pvt Office



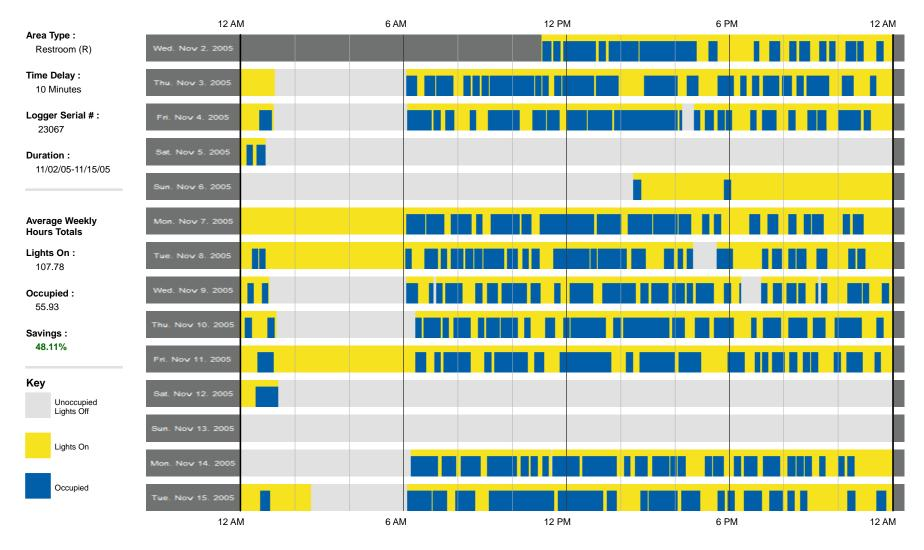




1.877.276.1312 • PEScontrols.com (c)2012 Practical Energy Solutions, LLC

Admin Womens RR







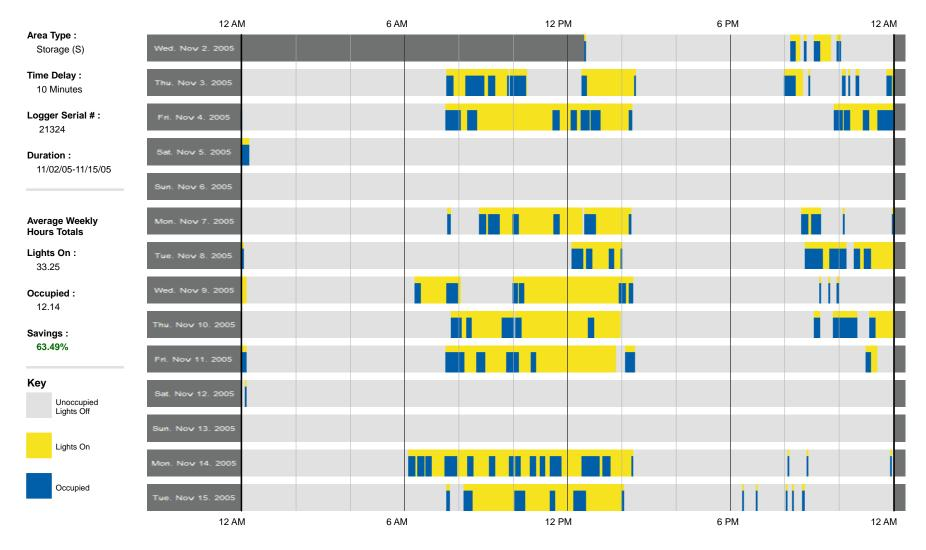
PREPARED BY PRACTICAL ENERGY SOLUTIONS

1.877.276.1312 • PEScontrols.com (c)2012 Practical Energy Solutions, LLC

Page 4 of 8

Janitor Closet







PREPARED BY PRACTICAL ENERGY SOLUTIONS

1.877.276.1312 • PEScontrols.com (c)2012 Practical Energy Solutions, LLC

Locker Room







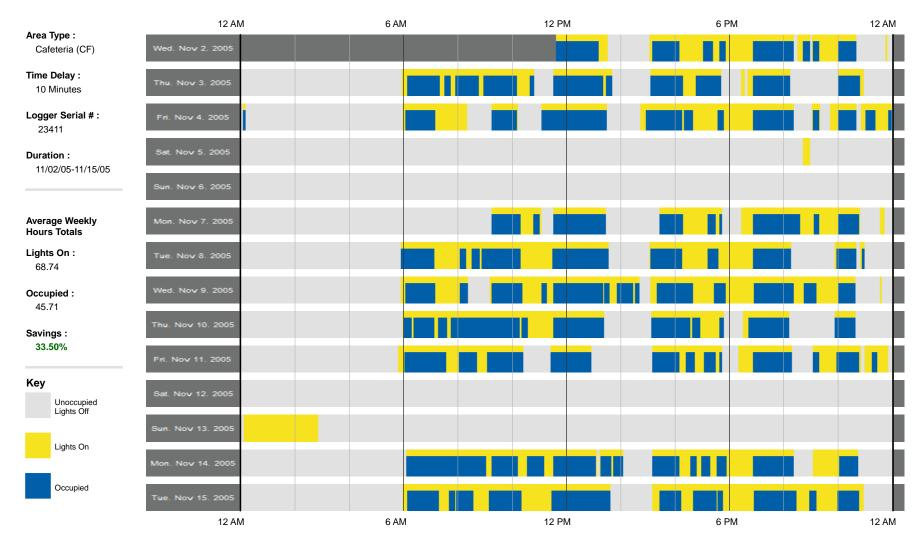
PREPARED BY PRACTICAL ENERGY SOLUTIONS

1.877.276.1312 • PEScontrols.com (c)2012 Practical Energy Solutions, LLC

Page 6 of 8

Main Cafe







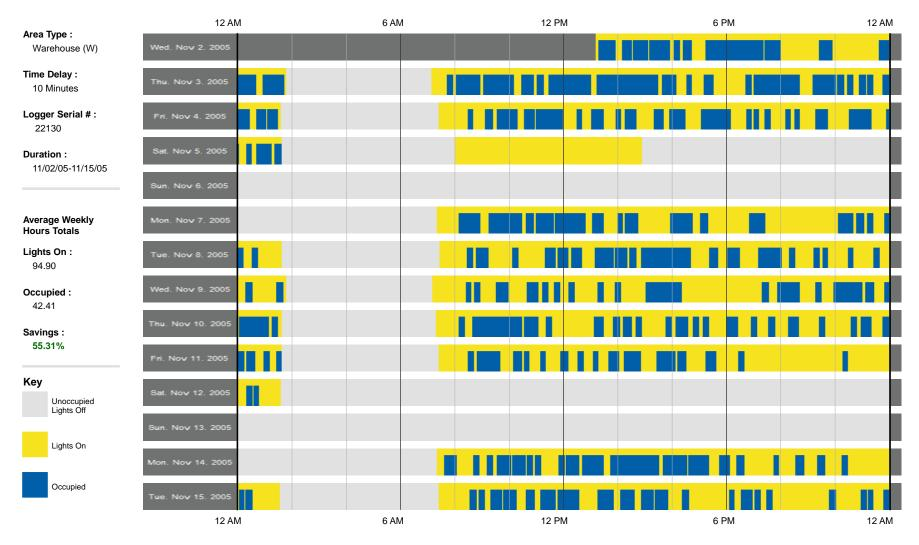
PREPARED BY PRACTICAL ENERGY SOLUTIONS

1.877.276.1312 • PEScontrols.com (c)2012 Practical Energy Solutions, LLC

Page 7 of 8

Warehouse West Col C10







PREPARED BY PRACTICAL ENERGY SOLUTIONS

1.877.276.1312 • PEScontrols.com (c)2012 Practical Energy Solutions, LLC

Page 8 of 8