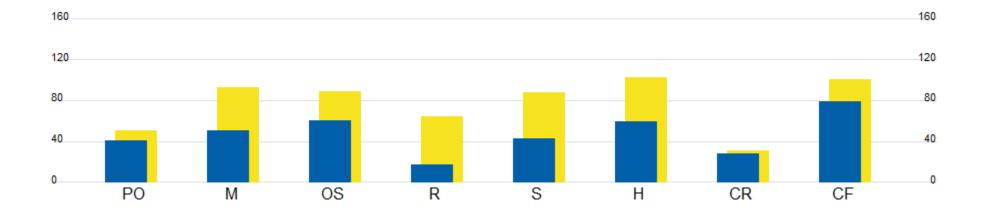


LOGGED AREA INFORMA	TION	TOTAL LOAD LOGGED	AVERAG	SE WEEKLY	LIGHTS ON	AVERA	SE WEEKLY	OCCUPIED	
AREA TYPE	QTY	WATTS	PEAK	OFF-PK	TOTAL HRS	PEAK	OFF-PK	TOTAL HRS	%SAVINGS
PRIVATE OFFICE (PO)	33	199	50.61	0.00	50.61	40.52	0.00	40.52	19.94%
MEETING ROOMS (M)	7	228	92.38	0.00	92.38	50.68	0.00	50.68	45.14%
OPEN SPACE (OS)	62	573	88.10	0.00	88.10	60.52	0.00	60.52	31.31%
RESTROOM (R)	16	129	63.78	0.00	63.78	17.47	0.00	17.47	72.61%
STORAGE (S)	21	236	87.89	0.00	87.89	42.37	0.00	42.37	51.79%
HALLWAY (H)	4	253	102.67	0.00	102.67	58.78	0.00	58.78	42.75%
CLASSROOM (CR)	8	1178	30.32	0.00	30.32	27.63	0.00	27.63	8.87%
CAFETERIA (CF)	2	1186	100.45	0.00	100.45	79.10	0.00	79.10	21.25%
TOTAL	153	63517	75.65	0.00	75.65	51.18	0.00	51.18	32.35%

KEY	
Average	Lights ON Hours
Average	Occupied Hours
· ·	CITY DATA
· ·	
ELECTRI	CITY DATA \$0.100 kWHi

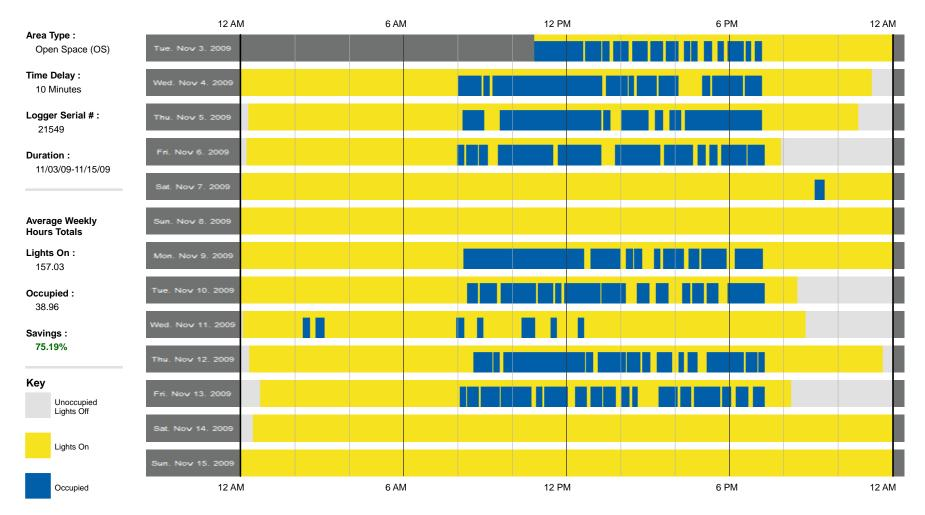




PREPARED BY PRACTICAL ENERGY SOLUTIONS

Admin Break

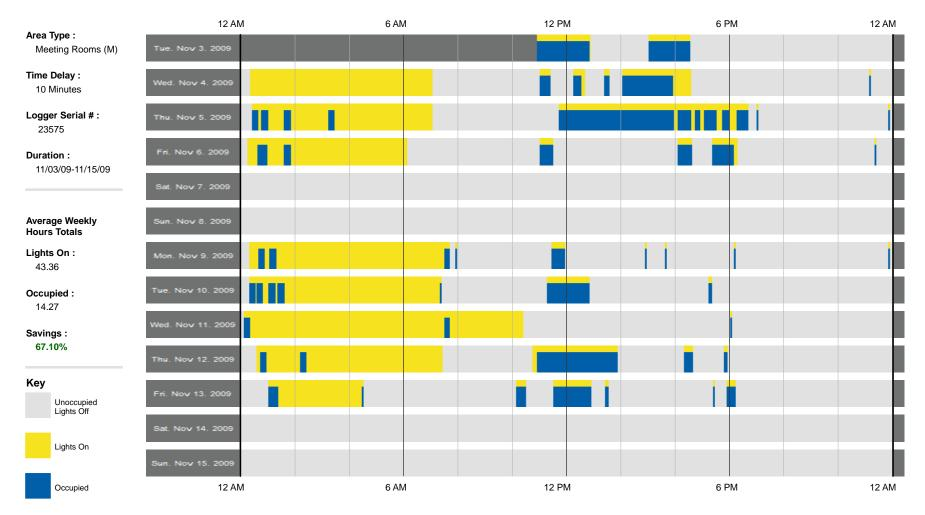






Admin Conference

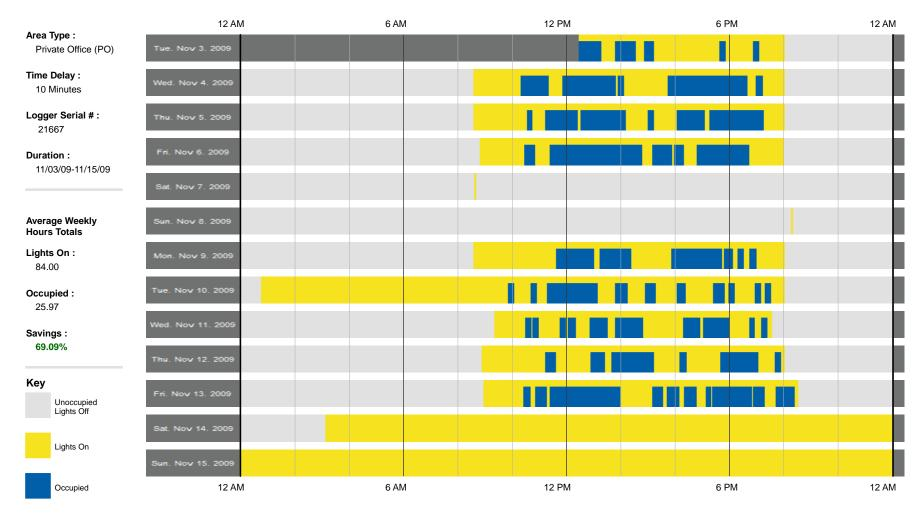






Classification PO-2

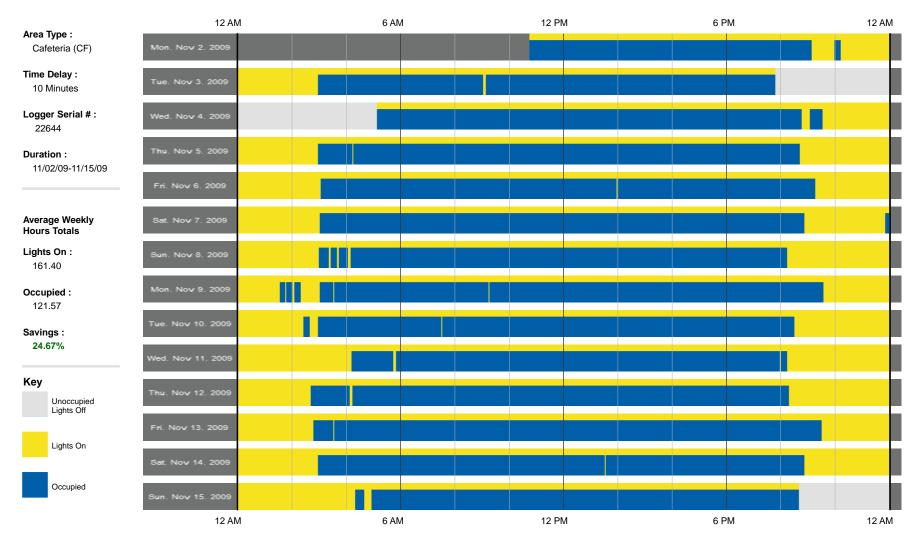






Dining







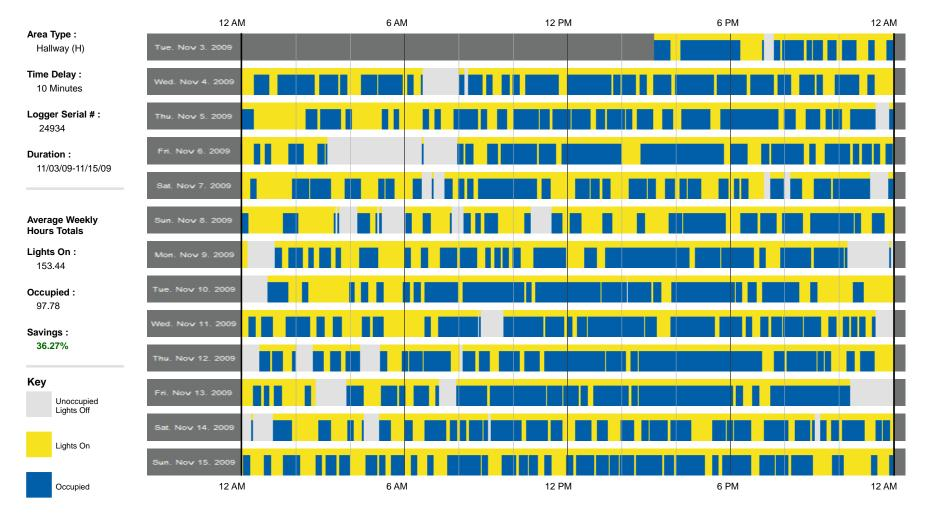
PREPARED BY PRACTICAL ENERGY SOLUTIONS

1.877.276.1312 • PEScontrols.com (c)2012 Practical Energy Solutions, LLC

Page 5 of 9

Healthcare Break Room Hall



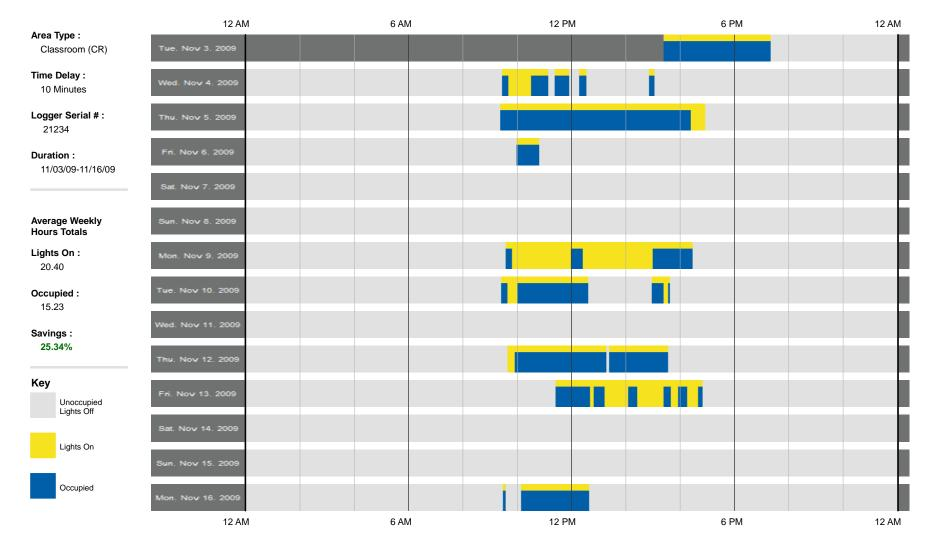




PREPARED BY PRACTICAL ENERGY SOLUTIONS

Lg Classroom



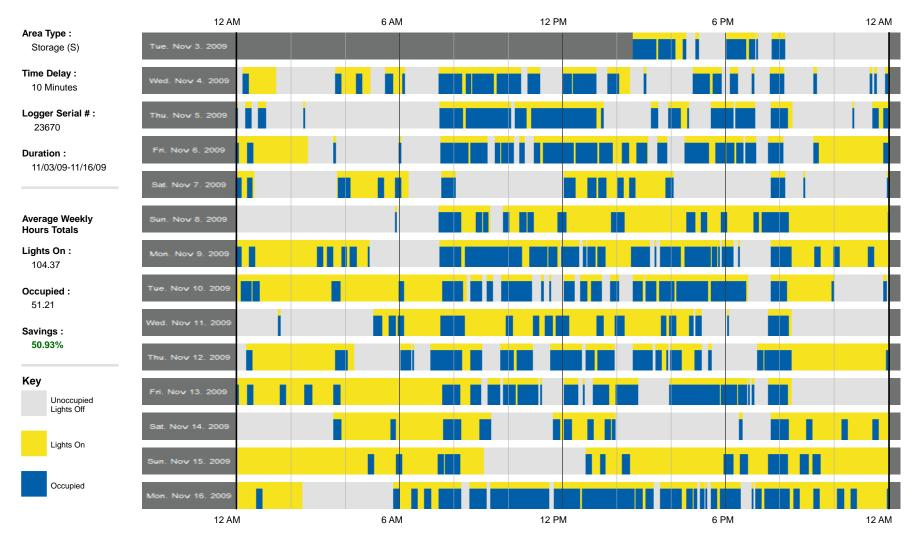




PREPARED BY PRACTICAL ENERGY SOLUTIONS

Mail Room







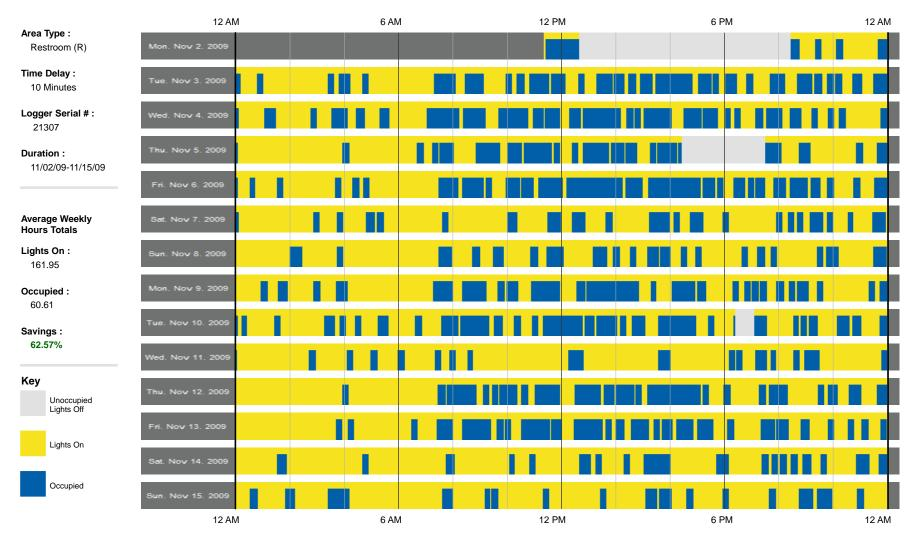
PREPARED BY PRACTICAL ENERGY SOLUTIONS

1.877.276.1312 • PEScontrols.com (c)2012 Practical Energy Solutions, LLC

Page 8 of 9

Mens







PREPARED BY PRACTICAL ENERGY SOLUTIONS

1.877.276.1312 • PEScontrols.com (c)2012 Practical Energy Solutions, LLC

Page 9 of 9