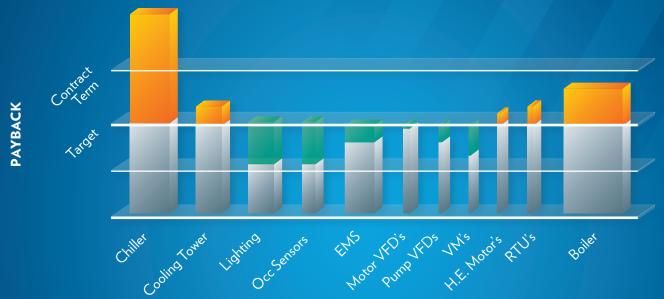




CHALLENGE

Our challenge is to maximize the cash flow savings from sensors and lighting upgrades. In every comprehensive project, the faster payback measures support capital expenditures that would not otherwise justify themselves. The graphic below illustrates the effect that each measure has on the Contract Term cash flow.

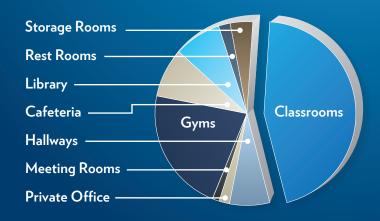
> The Target payback period drives the financial analysis making the comprehensive project viable.

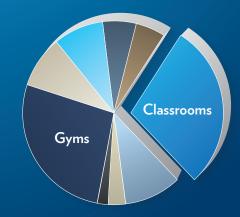


Schools for example...

Not all Loads are created equal. When usage is compared with the Loads savings potential can vary significantly. Classrooms for example, typically represent 45-50% of the school's lighting Load. However, their savings potential is historically 30-35% of the project. Gyms on the other hand are frequently not retrofitted with Occupancy Sensors, however provide one of the best paybacks and significant overall savings.

LOAD $(kW) \neq SAVINGS (kWHr)$





SOLUTION

Why only pick the low hanging fruit, when we can provide you with the whole tree?

PES provides a customized and comprehensive project, using all the data collected rather than cherry picking certain areas. Our approach is thorough and holistic, we won't leave any opportunity for savings uncovered. We optimize every part of the project, servicing the client's full needs instead of choosing the guickest and most obvious solution.

Our solution is simple: we guarantee performance throughout the entire project. PES provides reliable implementation by working together with our customers to develop sensor and lighting designs that meet the facility's needs. Our focus is on improving the overall quality of the building, while reducing energy costs and enhancing the facility's atmosphere. We deliver user convenience, flexibility, and satisfaction.

We quarantee kWHr/kW savings per the dollars invested based on monitored and approved data.
System performance is guaranteed.





MONITORING & ANALYSIS

At PES, we concentrate on gathering extensive data by closely monitoring the facility. Instead of relying on customer interviews for approximate run times and occupancy schedules, we obtain actual hours of use and time of day occupancy, showing how much energy can be saved and when. Our analysts distinguish between specific area types and the total building data to provide a statistically relevant diagnosis.

Our audit team installs the monitoring system in the facility. Each room is assigned an area type; rooms of the same area

type are blended together to simulate actual usages of that type of room. Additionally, the lighting loads are considered to establish an overall usage of the entire facility. Upon completion of the monitoring, our professionals collect, analyze, and produce a comprehensive savings report that includes real time hours of operation, peak billing hours and a summary of the project.

Our analysts take everything into consideration, including a time of day connected load before and after the project, load by area type, energy consumption by area type and electrical demand by area type. In doing so we can evaluate energy savings, simple payback, return on investment, cash flow, and environmental impact.

DESIGN

We offer detailed, convenient and personalized design aimed at conserving energy and reducing operational costs. Years of experience with occupancy sensors and lighting control installations throughout the country have lead to our superior level of expertise in sensor selection, design and installation. At PES, we understand that not all sensors are created equal. Therefore, our designs contain many different types of sensors, as we carefully determine the best combination for each and every application in the facility. Additionally, we build our designs based on the product and labor required to deliver the stated energy savings.

Not only do we specialize in controls, we also work to provide comprehensive lighting upgrades. Instead of taking a 'cookie cutter' approach to design that is common in our industry, our retrofits combine state of the art lighting technologies along with attractive financial returns. Our staff is expertly trained in both energy measures; we have dedicated crews for each project dependent on the design to ensure the best service. We pride ourselves on being a sensor contractor that does lighting as well.

MATH

$$\left(\begin{array}{c} \text{Lighting} \\ \text{Savings} \end{array} + \begin{array}{c} \% \text{ of} \\ \text{Combined} \end{array}\right) + \left(\begin{array}{c} \text{Sensor} \\ \text{Savings} \end{array} + \begin{array}{c} \% \text{ of} \\ \text{Combined} \end{array}\right) = \text{Total Savings}$$

savings between lighting and sensor payback, most calculations are confusing and inaccurate. At PES, we break down each piece of the 'savings' puzzle to unearth the best possible combined payback and to make it as clear as possible to our customers.

BEFORE When it comes to determining the **ENERGY** FOR LIGHTING



Lighting upgrades reduce the kilowatt

Load of the facility.

CONTROLS SAVINGS CONTROLS: Installing sensor controls reduce the hours of usage of the facility's lighting.



A comprehensive retrofit does BOTH. When allocating the savings from each measure, we recognize the effect of reducing the load while simultaneously turning it off.

Contract Term Cash Flow vs. Payback

LIGHTING:

Lighting typically has a longer payback then Occupancy Sensors, historically providing greater Contract Term Cash Flow.

CONTROLS:

Occupancy Sensors which typically provide the best payback, historically provide less Contract Term Cash Flow.

COMBINED:

Combining both measures increases the payback, historically providing the maximum Contract Term Cash Flow.



Experienced Professionals working for you



PES is dedicated to delivering the highest quality installation and project management to our clients. The cornerstone of our success in large scale implementation of lighting control systems resides with our team of skilled professionals. When it comes time to install the lighting control project our staff of trained electricians and project managers provide prompt, efficient attention to our customers.

We have a level of unmatched product knowledge combined with meticulous workmanship which is demonstrated with our two comprehensive installation crews; one created for occupancy sensors and the other for lighting upgrades, as each requires two separate skill sets. We understand the importance of execution and that delivering your project on time, on budget and with superior quality are the factors that will deliver us full customer satisfaction on all installations.







PRACTICAL ENERGY SOLUTIONS, LLC

2a Research Parkway • Wallingford, CT 06492 T: 203.284.1750 • F: 203.949.1249 PEScontrols.com