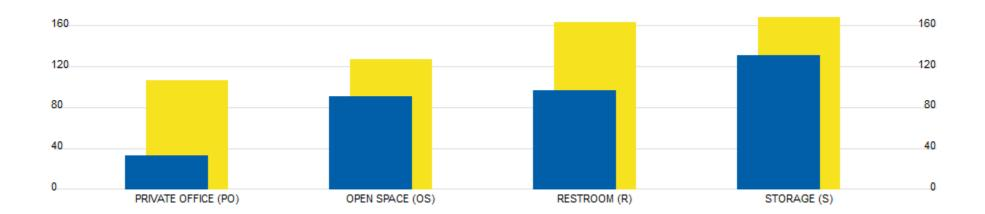
PES Sample Hospitality Facility Hotel/Casino



LOGGED AREA INFORMATION		TOTAL LOAD LOGGED	AVERAGE WEEKLY LIGHTS ON			AVERAGE WEEKLY OCCUPIED			
AREA TYPE	QTY	WATTS	PEAK	OFF-PK	TOTAL HRS	PEAK	OFF-PK	TOTAL HRS	%SAVINGS
PRIVATE OFFICE (PO)	18	324	105.89	0.00	105.89	32.71	0.00	32.71	69.11%
OPEN SPACE (OS)	7	3102	126.48	0.00	126.48	90.60	0.00	90.60	28.37%
RESTROOM (R)	5	462	162.78	0.00	162.78	96.37	0.00	96.37	40.80%
STORAGE (S)	1	3534	167.82	0.00	167.82	131.20	0.00	131.20	21.82%
TOTALS	31	33390	129.77	0.00	129.77	85.19	0.00	85.19	34.35%

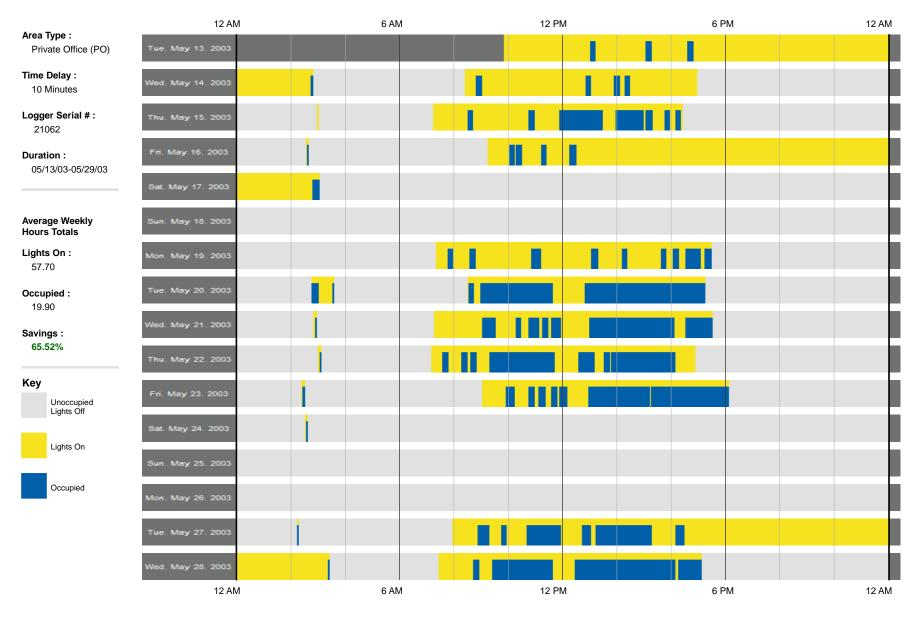
KEY						
	Average Lights ON Hour					
	Average	Occupied Hours				
ELECTRICITY DATA						
PE/	٩K	\$0.000 kWHr				
OF	F PEAK	N/A				
DEI	MAND	\$0,000 KW				





Back Office







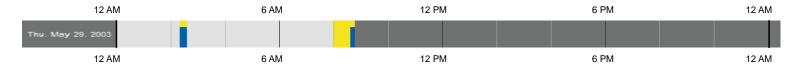
PREPARED BY PRACTICAL ENERGY SOLUTIONS

1.877.276.1312 • PEScontrols.com (c)2012 Practical Energy Solutions, LLC

Page 2 of 9

Back Office (Continued)





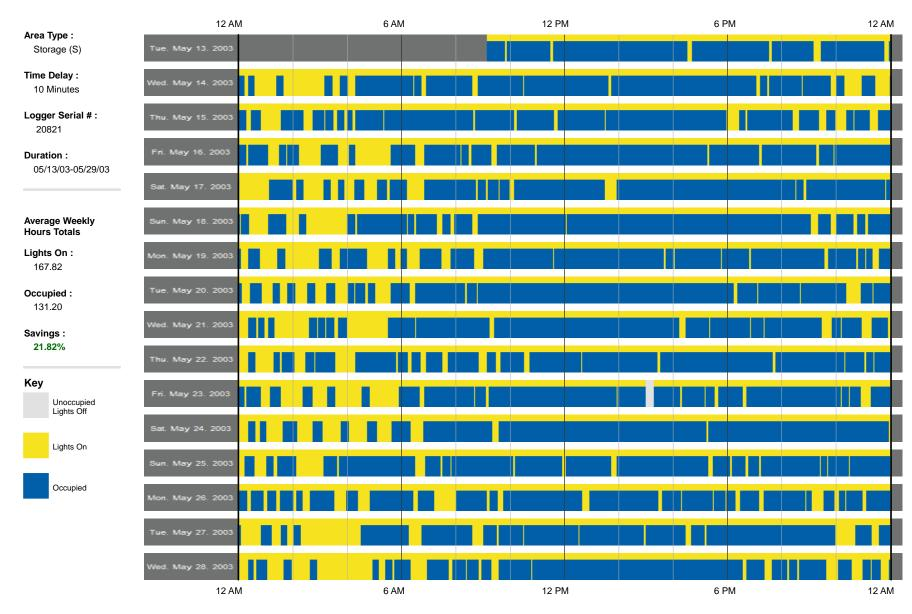


PREPARED BY PRACTICAL ENERGY SOLUTIONS

1.877.276.1312 • PEScontrols.com (c)2012 Practical Energy Solutions, LLC

Banquet Womens Restroom







PREPARED BY PRACTICAL ENERGY SOLUTIONS

1.877.276.1312 • PEScontrols.com (c)2012 Practical Energy Solutions, LLC

Page 4 of 9

Banquet Womens Restroom (Continued)







PREPARED BY PRACTICAL ENERGY SOLUTIONS

1.877.276.1312 • PEScontrols.com (c)2012 Practical Energy Solutions, LLC

Convention Center Storage







PREPARED BY PRACTICAL ENERGY SOLUTIONS

1.877.276.1312 • PEScontrols.com (c)2012 Practical Energy Solutions, LLC

Page 6 of 9

Convention Center Storage (Continued)





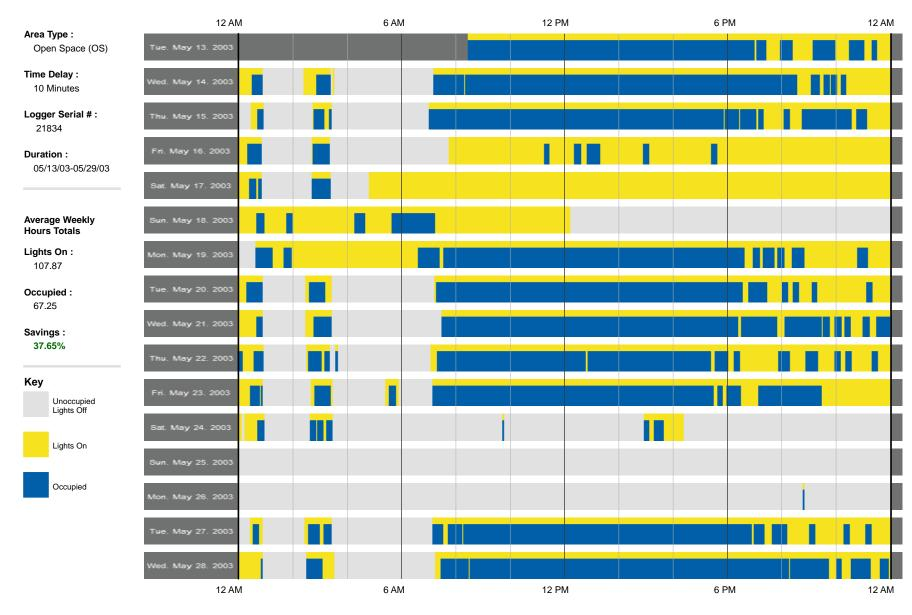


PREPARED BY PRACTICAL ENERGY SOLUTIONS

1.877.276.1312 • PEScontrols.com (c)2012 Practical Energy Solutions, LLC

Human Resources







PREPARED BY PRACTICAL ENERGY SOLUTIONS

1.877.276.1312 • PEScontrols.com (c)2012 Practical Energy Solutions, LLC

Page 8 of 9

Human Resources (Continued)







PREPARED BY PRACTICAL ENERGY SOLUTIONS

1.877.276.1312 • PEScontrols.com (c)2012 Practical Energy Solutions, LLC