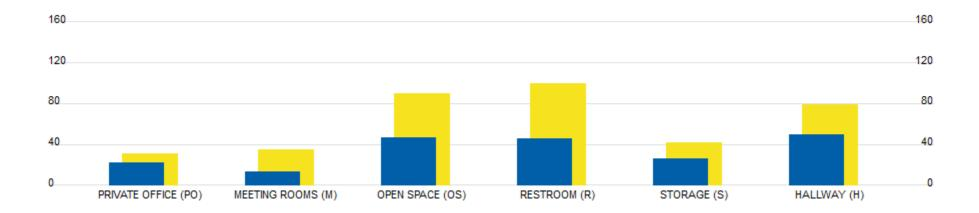


LOGGED AREA INFORMATION		TOTAL LOAD LOGGED	AVERAGE WEEKLY LIGHTS ON			AVERAGE WEEKLY OCCUPIED			KEY	
AREA TYPE	QTY	WATTS	PEAK	OFF-PK	TOTAL HRS	PEAK	OFF-PK	TOTAL HRS	%SAVINGS	Average Lights ON Hours
PRIVATE OFFICE (PO)	5	196	30.83	0.00	30.83	21.82	0.00	21.82	29.22%	Average Occupied Hours
MEETING ROOMS (M)	4	899	34.56	0.00	34.56	13.42	0.00	13.42	61.17%	Average Occupied Hours
OPEN SPACE (OS)	26	2255	89.96	0.00	89.96	46.38	0.00	46.38	48.44%	
RESTROOM (R)	4	570	99.63	0.00	99.63	45.41	0.00	45.41	54.42%	ELECTRICITY DATA
STORAGE (S)	4	455	41.53	0.00	41.53	26.27	0.00	26.27	36.74%	PEAK \$0.100 kWHr
HALLWAY (H)	6	710	79.04	0.00	79.04	49.19	0.00	49.19	37.77%	OFF PEAK N/A
TOTALS	49	71566	84.79	0.00	84.79	44.01	0.00	44.01	48.10%	DEMAND \$1.000 KW

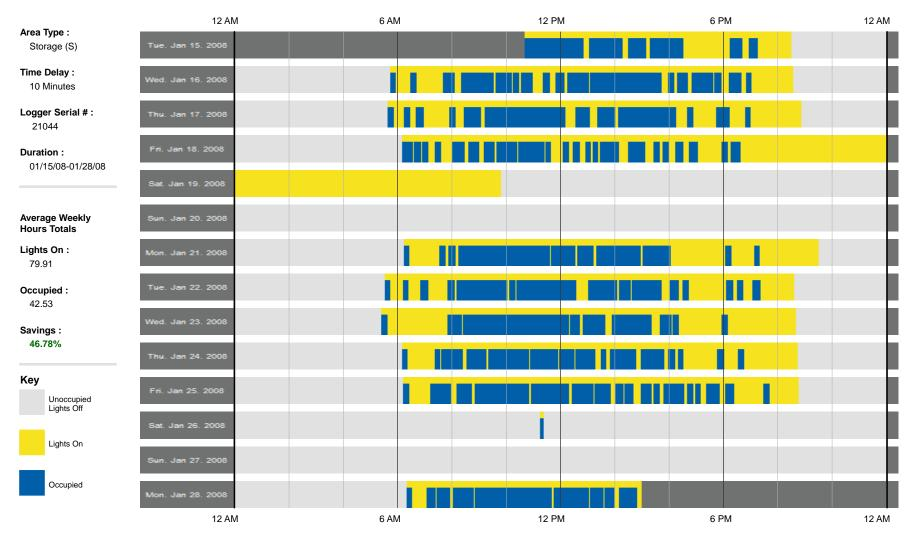




PREPARED BY PRACTICAL ENERGY SOLUTIONS 1.877.276.1312 • PEScontrols.com (c)2012 Practical Energy Solutions, LLC Page 1 of 50

**3RD COPY** 



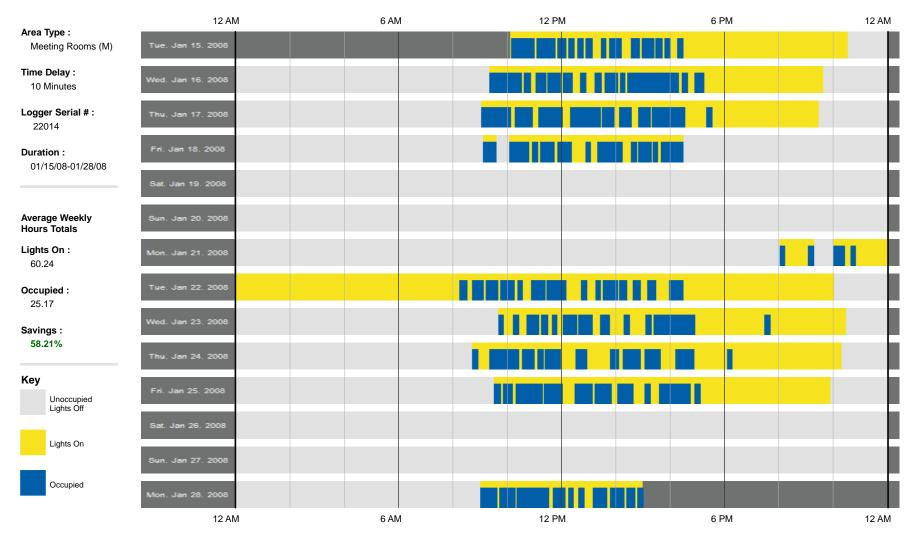


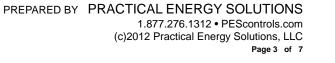


PREPARED BY PRACTICAL ENERGY SOLUTIONS 1.877.276.1312 • PEScontrols.com (c)2012 Practical Energy Solutions, LLC Page 2 of 7

**6TH CONF** 



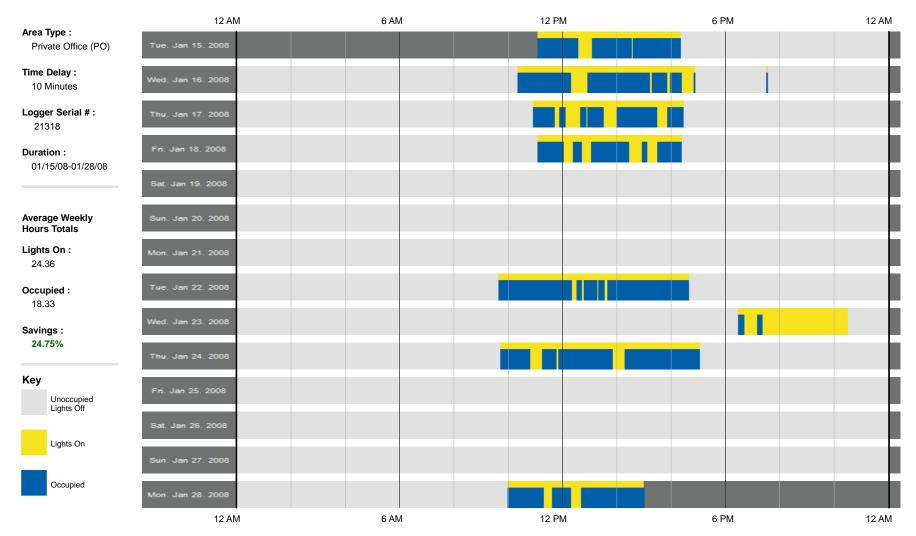






**6TH OFFICE BY RECORDS** 



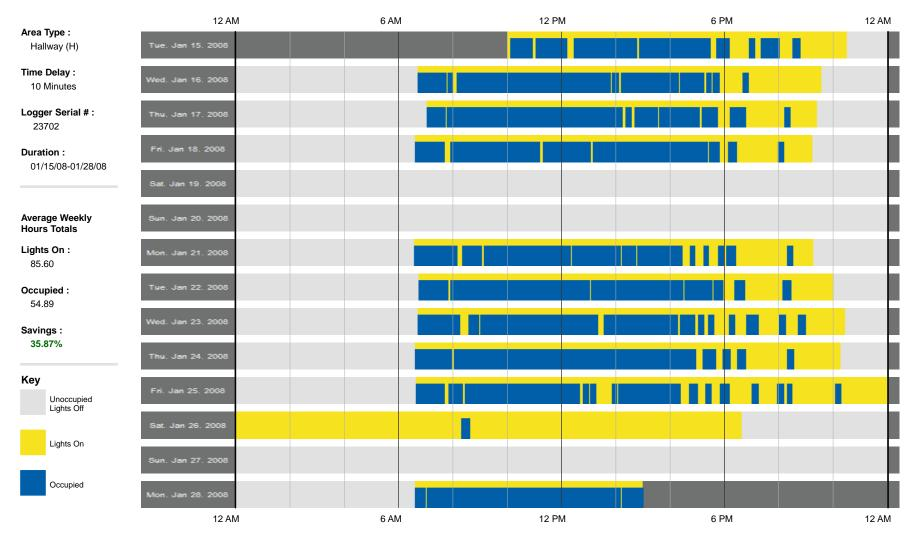




PREPARED BY PRACTICAL ENERGY SOLUTIONS 1.877.276.1312 • PEScontrols.com (c)2012 Practical Energy Solutions, LLC Page 4 of 7

**7TH HALL BY STAIRS** 



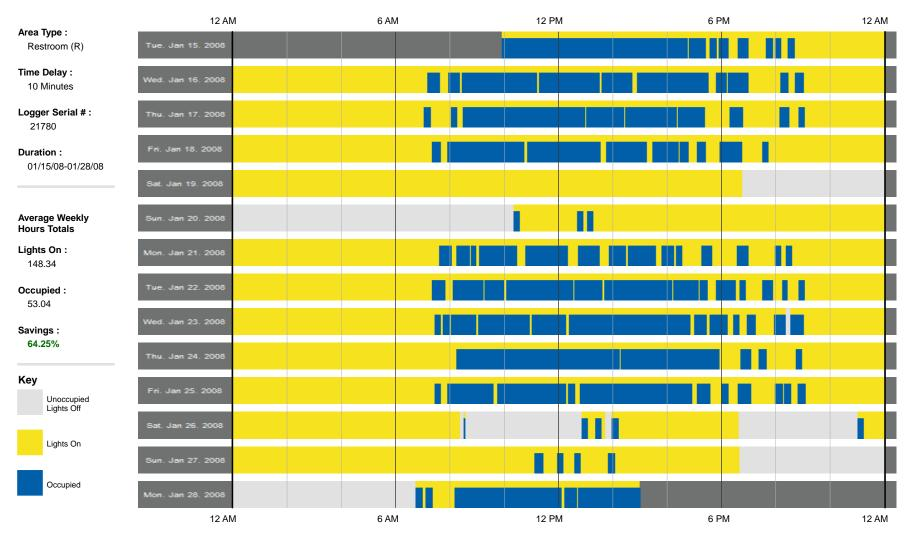




PREPARED BY PRACTICAL ENERGY SOLUTIONS 1.877.276.1312 • PEScontrols.com (c)2012 Practical Energy Solutions, LLC Page 5 of 7

**7TH MEN** 



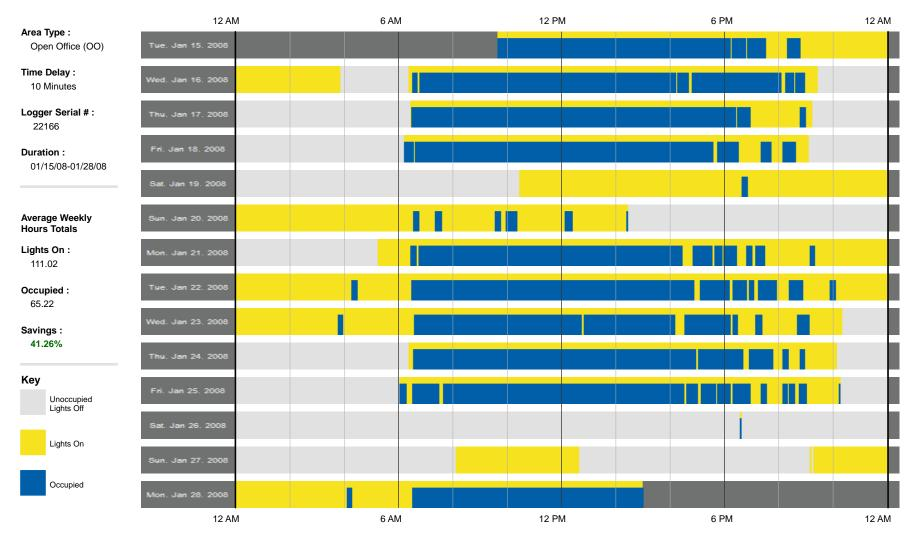


**FES** 

PREPARED BY PRACTICAL ENERGY SOLUTIONS 1.877.276.1312 • PEScontrols.com (c)2012 Practical Energy Solutions, LLC Page 6 of 7

**OPEN BY 82D** 







PREPARED BY PRACTICAL ENERGY SOLUTIONS 1.877.276.1312 • PEScontrols.com (c)2012 Practical Energy Solutions, LLC Page 7 of 7